

Asian Bond Fund

Monthly Fund Factsheet

as of 31 August 2019

Investment Objective

To provide a medium- to long-term rate of return by investing mainly in Asian fixed income securities.

Investment Scope

The sub-fund intends to achieve this objective by investing all or substantially all of its assets in BlackRock Global Funds – Asian Tiger Bond Fund ("underlying fund") in A6 SGD Hedged Share Class. The underlying fund will invest at least 70% of its total assets in the fixed income transferable securities of issuers domiciled in, or exercising the predominant part of their economic activity in, Asian Tiger countries (i.e. South Korea, the People's Republic of China, Taiwan, Hong Kong, the Philippines, Thailand, Malaysia, Singapore, Vietnam, Cambodia, Laos, Myanmar, Indonesia, Macau, India and Pakistan). The underlying fund may also invest in the full spectrum of available securities, including non-investment grade. The underlying fund's exposure to contingent convertible bonds is limited to 20% of total assets.

Fund Details

Launch Date 3 May 2016
Fund Size \$\$40.29 million

Initial Sales Charge Please refer to "Fees and Charges" in section 4 of the Product Summary for ILP.

1.0% p.a. which includes management fee charged by the manager of the BlackRock Global Funds

Asian Tiger Rond Fund. The Annual Management Fee is not guaranteed and may be reviewed from

Annual Management Fee - Asian Tiger Bond Fund. The Annual Management Fee is not guaranteed and may be reviewed from

time to time. However, it shall not exceed 2.0% of the sub-fund balance at any point of time.

Custodian The Bank of New York Mellon[1]

Dealing Frequency Every business day

Inclusion in CPFIS N.A.

CPFIS Risk Classification N.A.

Fund Manager NTUC Income Insurance Co-operative Limited

Manager of the Underlying

Fund

BlackRock (Luxembourg) S.A.

Benchmark J.P. Morgan Asia Credit Index Hedged to Singapore Dollars

Structure Single Fund

The sub-fund currently offers a monthly distribution payout feature. Distributions are not guaranteed and can be made out of income, capital gains, and/or capital of the sub-fund.

Top 10 holdings

Asian Bond Fund

August 2019	S\$ (mil)	% of NAV
BlackRock Asian Tiger Bond Fund	43.4	107.7

BlackRock Global Funds - Asian Tiger Bond Fund^

August 2019	S\$ (mil)	% of NAV	August 2019	S\$ (mil)	% of NAV
China Peoples Republic 3.54% 160828	53.6	1.3	CNOOC Nexen Finance 2014 4.25% 300424	33.5	0.8
CNAC HK SYNBR 5% 050520	41.4	1.0	Overseas Chinese Town Asia Holding 4.3% 311249	32.6	0.8
Indonesia Govt Mtn Regs 4.75% 180126	38.9	0.9	Perusahaan Penerbit Surat Berharga Mtn Regs 4.4% 010328	31.0	0.7
Hutchison Whampoa Int 3.625% 103124	34.7	0.8	China Huadian Overseas Development 4% 311249	31.0	0.7
Sinopec Group Overseas Development Regs 3.25% 280425	34.7	0.8	Indonesia Government 8.25% 150529	30.6	0.7

Important: Any differences in the total and percentage of the Net Asset figures are the result of rounding off.

NTUC Income Insurance Co-operative Limited

[^]Information extracted from the underlying BlackRock Global Funds – Asian Tiger Bond Fund A6 SGD Hedged Share Class. Source: BlackRock (Singapore) Limited.



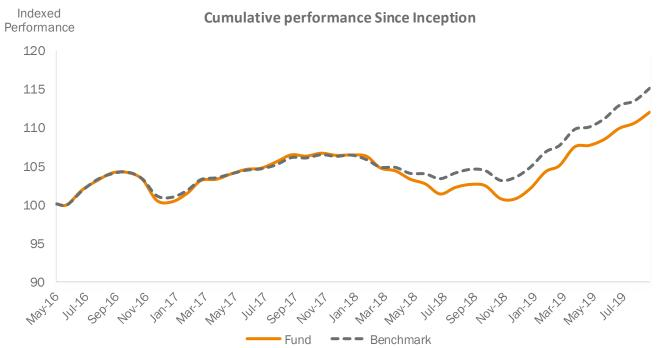
Asian Bond Fund

Monthly Fund Factsheet

as of 31 August 2019

Fund performance vs benchmark

	1-month	3-month	6-month	1-year	3-year^	5-year^	10-year^	Since inception^
Asian Bond Fund	1.28	3.25	6.65	9.20	2.48	N.A.	N.A.	3.48
Benchmark	1.45	3.56	6.94	10.11	3.45	N.A.	N.A.	4.33



The returns are calculated using bid-to-bid prices, in Singapore dollar terms, with dividends and distributions reinvested.

Volatility

	3-year (annualised)
Asian Bond Fund	3.63

Calculated using bid-bid prices in Singapore Dollar terms, with dividends and distribution reinvested.

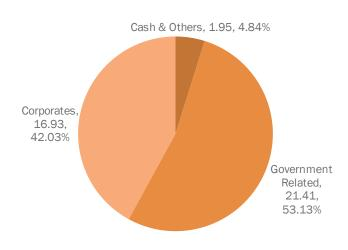
[^]Returns above one year are annualized. Past performance is not indicative of future performance. Fees & charges payable through deduction of premium or cancellation of units are excluded from this calculation.

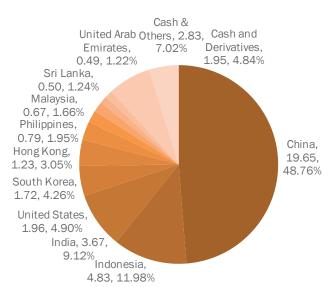


Asian Bond Fund

Monthly Fund Factsheet as of 31 August 2019

Asset and country allocation as of 31 August 2019[^]





Important: Any differences in the total and percentage of the Net Asset figures are the result of rounding off. Amounts are in S\$ (mil).

^Information extracted from the underlying BlackRock Global Funds- Asian Tiger Bond Fund A6 SGD Hedged Share Class. Source: BlackRock (Singapore) Limited.

IMPORTANT NOTES

The Asian Bond Fund is an Investment-Linked Plan (ILP) fund issued by NTUC Income Insurance Co-operative Limited (Unique Entity Number No. S97CS0162D), a co-operative society registered in Singapore and having its registered address office at 75 Bras Basah Road, NTUC Income Centre, Singapore 189557. The information in this fund factsheet is for informational use only. A product summary relating to the fund is available and may be obtained through NTUC Income. A potential investor should read the product summary before deciding whether to subscribe for units in the fund. Investments are subject to investment risks including the possible loss of the principal amount invested. Past performance, as well as the prediction, projection or forecast on the economy, securities markets or the economic trends of the markets targeted by the fund are not necessarily indicative of the future or likely performance of the fund. The fund returns are calculated on the assumption that all dividends and distributions are reinvested, taking into account all charges which would have been payable upon such reinvestment. The performance of the fund is not guaranteed and the value of units in the fund and the income accruing to the units, if any, may fall or rise. Any opinion or estimate contained in this document is subject to change without notice.

[1] Effective 2 July 2018, the custodian of the sub-fund is The Bank of New York Mellon.

Information correct as of 31 August 2019

NTUC Income Insurance Co-operative Limited